## **Package Contents:**



AP013 Adhesive Mounting Disk (for optional dashboard mounting)

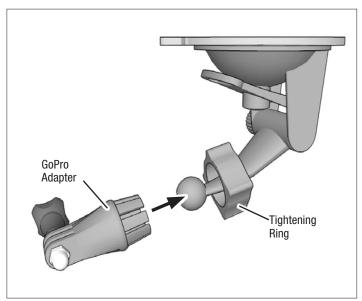


Do not place mount in or near an air bag deployment zone or where it will obstruct view of the road.

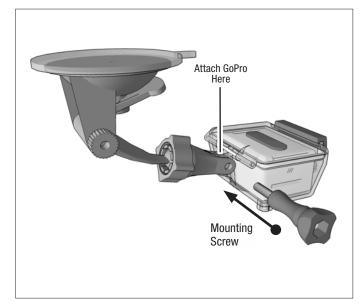
IMPORTANT: Make sure to set your GoPro® Camera to record upside down when mounting on the windshield.

GoPro® is a registered trademark of Woodman Labs, Inc. in the United States and other countries. Arkon Resources, Inc is not affiliated with Woodman Labs.

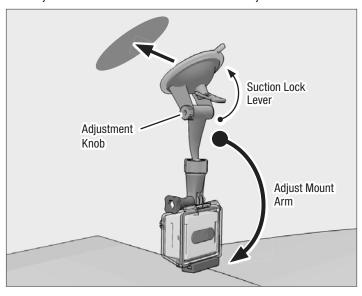
1 Put tightening ring over ball head, then snap GoPro adapter onto the ball head. Connect both, tighten as necessary.



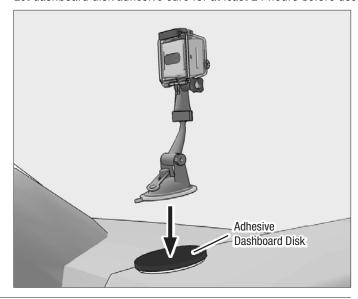
2 Remove screw from the 3-prong bracket and insert GoPro camera and case, then reinsert screw. Tighten as needed.



3 Attach mount to windshield and engage suction lock lever. Adjust the mount arm as needed via the adjustment knob.



**Optional:** For dashboard mounting, use adhesive dashboard disk. Let dashboard disk adhesive cure for at least 24 hours before use.





www.arkon.com Arcadia, CA 91006 USA Designed in USA | Made in China © Copyright 2014 Arkon Resources, Inc. Monday - Friday 9am-5pm, PST

Consumer Hotline: USA (800) 841-0884



## **Safety Precautions**

Arkon is not responsible for any damages caused to your vehicle, your device, or yourself due to the

Do not install Arkon products over an air bag cover or within the air bag deployment zone. Arkon Resources, Inc. assumes no responsibility of liability for injury or death as a result of car crashes and / or air bag deployment.