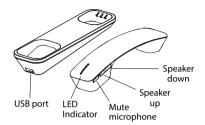


# Jabra HANDSET™ 450 for Cisco

## CONTENTS

JABRA HANDSET 450 FOR CISCO OVERVIEW	2
CONNECTING	3
HOW TO USE THE JABRA HANDSET 450 FOR CISCO	4
TECHNICAL SPECIFICATIONS	6

# JABRA HANDSET 450 FOR CISCO OVERVIEW



#### TURNING ON/OFF

The Jabra Handset 450 for Cisco will always be powered on when docked in the handset cradle, and the cradle is plugged into a USB port.

To turn off the Jabra Handset 450 for Cisco, press and hold (5 secs) the mute microphone button. Press the mute microphone button again, to turn back on. The Jabra Handset 450 for Cisco cannot be turned off if the cradle is plugged into a PC that is turned on.



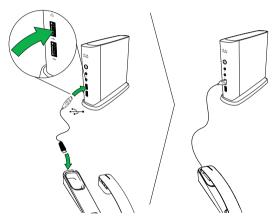
The Jabra Handset 450 for Cisco will automatically power off when out of range (20 m or 66 ft) of the handset cradle for 4 minutes or longer.

# CONNECTING

The Jabra Handset 450 for Cisco is plug-and-play.

- Connect the USB cable to the handset cradle, and then plug the USB cable into any available USB port on your PC.
- 2. Dock the Jabra Handset 450 for Cisco in the handset cradle.

The handset and the cradle are already paired. To pair a new handset with the cradle, simply dock the new handset in the cradle. Only one handset can be paired with the cradle at a time.

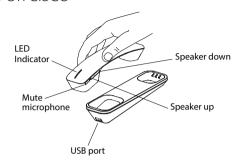


# **CHARGING**

The Jabra Handset 450 for Cisco will charge when docked in the handset cradle. The handset cradle must be plugged into a USB port, and the PC must be turned on. The battery light will change to flashing yellow when there is less than one hour of battery remaining

- 1 hour of charging = 40% charge
- 3 hours or charging = 100% charge.

# HOW TO USE THE JABRA HANDSET 450 FOR CISCO



	Answer call	Pick up the handset
	End call	Dock the handset in the cradle
+	Adjust speaker volume	Tap the <b>Volume up</b> or <b>Volume down</b> button
<u>*</u>	Mute microphone	Tap the <b>Mute microphone</b> button

# WHAT THE LIGHTS MEAN

What you see	What it means
	Power on
	Power off

The Jabra Handset 450 for Cisco is in pairing mode
Incoming call
Active call
Voicemail*
The handset is out of range of the handset cradle
Device firmware update mode
The Jabra Handset 450 for Cisco microphone is muted

<sup>\*</sup> VXI only. Not for Jabber version 9.5 or earlier.

# TECHNICAL SPECIFICATIONS

#### Weight:

Cradle: 175 g Handset: 185 g

Assembled unit: 360 g

#### **Dimensions:**

Cradle: L 211 mm x W 57 mm x H 36 mm Handset: L 203 mm x W 44 mm x H 47 mm

Assembled unit: L 211 mm x W 57 mm x H 60 mm

#### Microphone:

Omni-directional

#### Speaker:

Dynamic, 28 mm

#### Operating range:

Up to 20 m (66 feet)

#### **DECT version:**

Dect 6.0 (CAT - ia)

#### Talk time:

Up to 14 hours

## Standby time:

120 hours. If the handset is not docked, it will turn off after 3 minutes.

# Charging time:

Less than 3 hours

#### Operating temperature:

-10°C to 55°C (14° F to 131° F)

# Storage temperature:

-40° C to 70° (-40° F to 158° F)



# A BRAND BY



© 2013 GN Netcom US, Inc. All rights reserved. Jabra° is a registered trademark of GN Netcom A/S. All other trademarks included herein are the property of their respective owners..

© 2013 GN Netcom A/S. All rights reserved. Jabra® is a registered trademark of GN Netcom A/S. All other trademarks included herein are the property of their respective owners.

Made in China MODEL: WHB004HS & WHB004BS



